### **Directions:**

### Assertion (A) is followed by a statement

of Reason (R). Select the correct option from the following options:

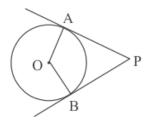
(a) Both, Assertion (A) and Reason (R) are true. Reason (R) explains Assertion (A) completely.

(b) Both, Assertion (A) and Reason (R) are true. Reason (R) does not explain Assertion (A).

(c) Assertion (A) is true but Reason (R) is false.

(d) Assertion (A) is false but Reason (R) is true.

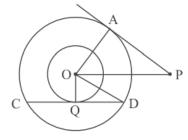
**1. Assertion (A):** If PA and PB are tangents drawn to a circle with centre O from an external point P, then the quadrilateral OAPB is a cyclic quadrilateral.



Reason (R): In cyclic quadrilateral opposite angles are equal. (2024)

**Answer.** (c) Assertion (A) is true but Reason (R) is false.

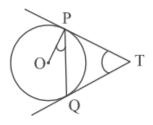
2. (A) In two concentric circles, the radii are OA = r cm and OQ = 6 cm, as shown in the figure. Chord CD of larger circle is a tangent to smaller circle at Q. PA is tangent to larger circle. If PA = 16 cm and OP 20 cm, find the length CD. (2024)



Answer. (A)Since PA  $\perp$  OA therefore OA<sup>2</sup> = 20<sup>2</sup> - 16<sup>2</sup> = 144  $\Rightarrow$  OA = r = 12 cm In  $\triangle$  OQD, QD<sup>2</sup> = 12<sup>2</sup> - 6<sup>2</sup> = 108  $\Rightarrow QD = 6 3 cm$ Now OQ bisects CD  $\Rightarrow CD = 2 \times 6 \sqrt{3} = 12 \sqrt{3} cm$ 

#### OR

(B) In given figure, two tangents PT and QT are drawn to a circle with centre O from an external point T. Prove that  $\langle PTQ = 2 \langle OPQ. (2024) \rangle$ 



Answer. (B) Let  $\angle PTQ = \theta$ In  $\triangle TPQ$ ,  $\angle PQT = \angle QPT$  and  $\angle PQT + \angle QPT + \angle PTQ = 180^{\circ}$  $\Rightarrow \angle QPT = 90^{\circ} - \frac{\theta}{2}$ Now  $OP \perp PT \Rightarrow \angle OPQ + \angle QPT = 90^{\circ}$  $\Rightarrow \angle OPQ = \frac{\theta}{2}$  $\Rightarrow \angle PTQ = 2\angle OPQ$ .

3. A solid sphere is cut into two hemispheres. The ratio of the surface areas of sphere to that of two hemispheres taken together, is : (2024)

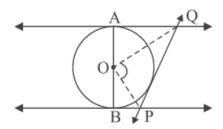
- (a) 1:1
- (b) 1:4
- (c) 2:3
- (d) 3:2

**Answer.** (c) 2 : 3

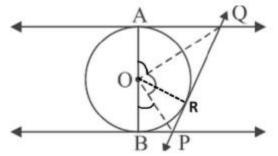
4. (A) In the given figure, AB is a diameter of the circle with centre O. AQ, BP and PQ are tangents to the circle. Prove that  $POQ = 90^{\circ}$ . (2024)







Answer.

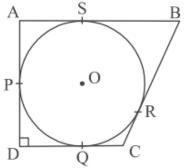


Join OR.

 $\Delta AOQ \cong \Delta ROQ \Longrightarrow \angle AOQ = \angle ROQ \dashrightarrow (i)$   $\Delta BOP \cong \Delta ROP \Longrightarrow \angle BOP = \angle ROP \dashrightarrow (ii)$ Since  $\angle AOR + \angle ROB = 180^{\circ}$   $\Rightarrow 2\angle QOR + 2\angle ROP = 180^{\circ}$  $\Rightarrow \angle QOR + \angle ROP = \angle POQ = 90^{\circ}$ 

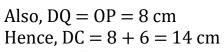
#### OR

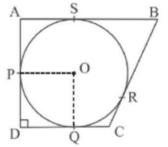
(B) A circle with centre O and radius 8 cm is inscribed in a quadrilateral ABCD in which P, Q, R, S are the points of contact as as shown. If AD is perpendicular to DC, BC= 30 cm and BS = 24 cm, then find the length DC. (2024)



Answer. Join OP and OQ. BR = BS = 24 cm  $\therefore$  CR = 6 cm  $\Rightarrow$  CQ = 6 cm







Get More Learning Materials Here :





## **10.1 Introduction**

### MCQ

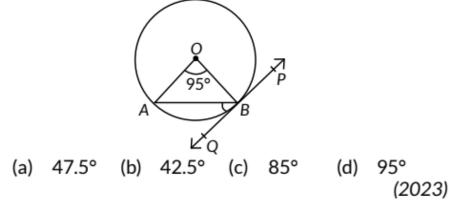
1. A chord of a circle of radius 10 cm subtends a right angle at its centre. The length of the chord (in cm) is

(a)  $5\sqrt{2}$  (b)  $10\sqrt{2}$ (c)  $\frac{5}{\sqrt{2}}$  (d)  $10\sqrt{3}$  (Al 2014)

## 10.2 Tangent to a Circle

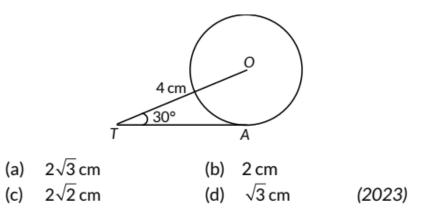
### MCQ

2. In the given figure, PQ is tangent to the circle centred at 0. If  $<AOB = 95^{\circ}$ , then the measure of <ABQ will be

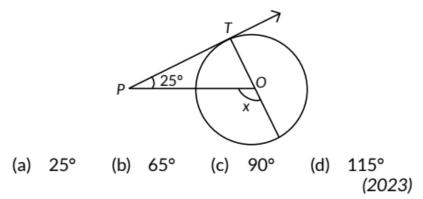


3. In the given figure, TA is a tangent to the circle with centre O such that OT = 4 cm,  $\langle OTA = 30^{\circ}$ , then length of TA is





4. In the given figure, PT is a tangent at T to the circle with centre O. If  $\langle TPO = 25^{\circ}$ , then x is equal to

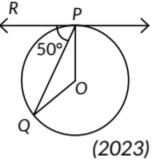


5. The length of tangent drawn to a circle of radius 9 cm from a point 41 cm from the centre is

- (a) 40 cm
- (b) 9 cm
- (c) 41 cm
- (d) 50 cm (2023)

6. In the given figure, O is the centre of the circle and PQ is the chord. If the tangent PR at P makes an angle of  $50^{\circ}$  with PQ, then the measure of <POQ is

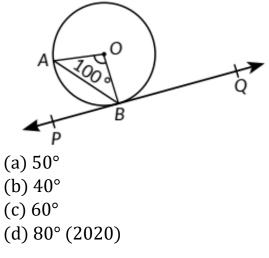
- (a) 50°
- (b) 40°
- (c) 100°
- (d) 130°





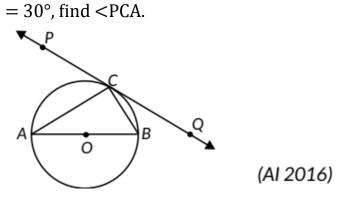


7. In figure, PQ is tangent to the circle with centre at 0, at the point B. If ZAOB =  $100^{\circ}$ , then ZABP is equal to

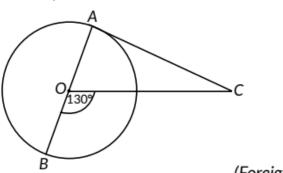


### VSA (1 mark)

8. In the given figure, PQ is a tangent at a point C to a circle with centre O. If AB is a diameter and <CAB  $\,$ 

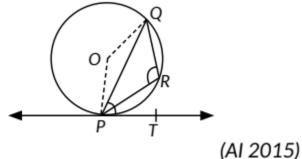


9. In the given figure, AOB is a diameter of a circle with centre O and AC is a tangent to the circle at A. <BOC = 130°, then find <ACO.



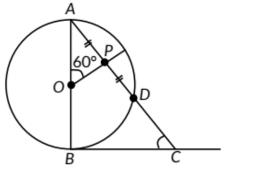
(Foreign 2016)

10. In the given figure, PQ is a chord of a circle with centre O and PT is a tangent. If  $\langle QPT = 60^{\circ}$ , find  $\langle PRQ$ .



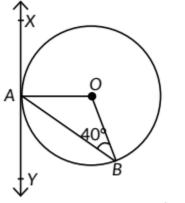
## SAI (2 marks)

11. In Fig. AB is diameter of a circle centered at O. BC is tangent to the circle at B. If OP bisects the chord AD and <AOP = 60°, then find m<C.



(Term II, 2021-22)

12. In Fig. XAY is a tangent to the circle centred at 0. If  $<ABO = 40^{\circ}$ , then find m<BAY and m<AOB.



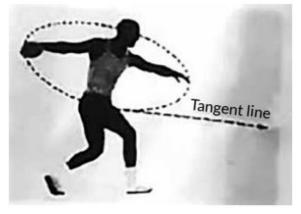
(Term II, 2021-22)



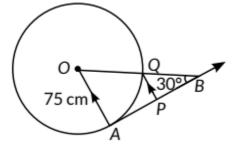
# LA (4/5/6 marks)

(In this section, there are 3 case study/passage based questions. Each question is of 4 marks.)

14. Case Study: The discus throw is an event in which an athlete attempts to throw a discus. The athlete spins anti-clockwise around one and a half times through a circle, then releases the throw. When released, the discus travels along tangent to the circular spin orbit.



In the given figure, AB is one such tangent to a circle of radius 75 cm. Point O is centre of the circle and  $\langle ABO = 30^{\circ}$ . PQ is parallel to OA.




Based on above information:(a) Find the length of AB.(b) Find the length of OB.

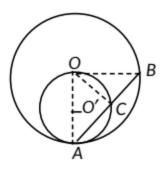
(c) Find the length of AP.

OR

Find the length of PQ. (2023)

15. In Figure, two circles with centres at O and O' of radii 2r and r respectively, touch each other internally at A. A chord AB of the bigger circle meets the smaller circle at C. Show that C bisects AB.



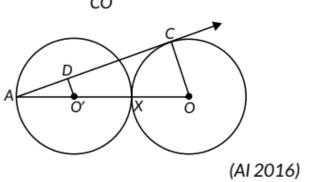


(Term II, 2021-22)

16. Prove that the tangent at any point of a circle is perpendicular to the radius through the point of contact. (Delhi 2016, 2015, 2014, AI 2016, 2015, 2014, Foreign 2016, 2015, 2014)

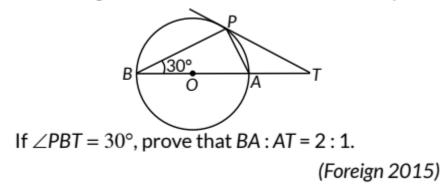
17. In the given figure, two equal circles, with centres O and O' touch each other at X. OO' produced meets the circle with centre O' at A. AC is tangent to the circle with centre O, at the point C. O'D is perpendicular to

AC. Find the value of  $\frac{DO'}{CO}$ 

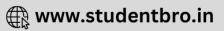


18. Prove that the tangent drawn at the mid-point of an arc of a circle is parallel to the chord joining the end points of the arc. (AI 2015)

19. In the given figure, O is the centre of the circle and TP is the tangent to the circle from an external point T.





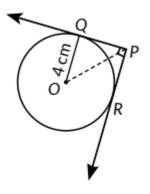


## 10.3 Number of Tangents from a Point on a Circle

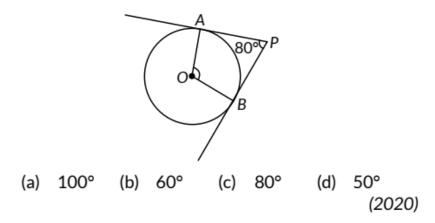
### MCQ

20. In figure, from an external point
P, two tangents PQ and PR are
drawn to a circle of radius 4 cm
with centre O. If <QPR 90°, then</li>
length of PQ is
(a) 3 cm
(b) 4 cm

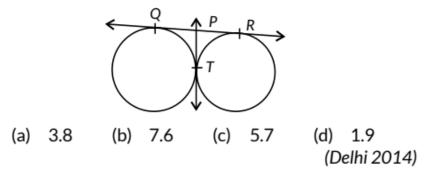
- (0) 4 cm
- (c) 2 cm
- (d)  $2\sqrt{2}$  cm (2020)



21. In Figure, if tangents PA and PB from an external point P to a circle with centre O, are inclined to each other at an angle of 80°, then ZAOB is equal to

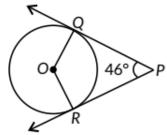


22. In the given figure, QR is a common tangent to the given circles, touching externally at the point T. The tangent at T meets QR at P. If PT = 3.8 cm, then the length of QR(in cm) is





23. In the given figure, PQ and PR are two tangents to a circle with centre O. If <QPR = 46°, then <QOR equals

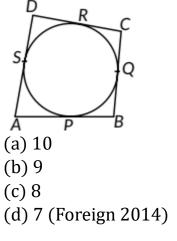


- (a) 67°
- (b) 134°
- (c) 44°
- (d) 46° (Delhi 2014)

24. Two circles touch each other externally at P. AB is a common tangent to the circles touching them at A and

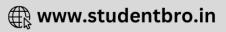
- B. The value of <APB is
- (a) 30°
- (b) 45°
- (c) 60°
- (d) 90° (AI 2014)

25. In the given figure, a quadrilateral ABCD is drawn to circumscribe a circle such that its sides AB, BC, CD and AD touch the circle at P, Q, R and S respectively. If AB = x cm, BC = 7 cm, CR = 3 cm and AS = 5 cm, find x.



26. Two concentric circles are of radii 5 cm and 3 cm. Length of the chord of the larger circle, (in cm), which touches the smaller circle is(a) 4



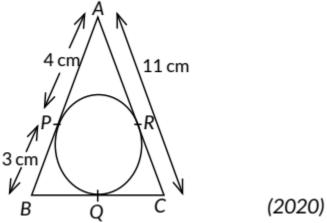


(b) 5 (c) 8 (d) 10 (Foreign 2014)

## VSA (1 mark)

27. If tangents PA and PB from an external point P to a circle with centre O are inclined to each other at an angle of 70°, then find ZPOA. (2021)

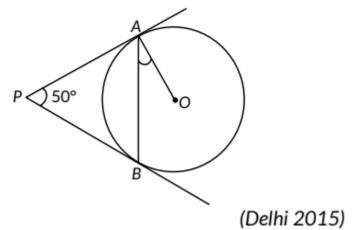
28. In figure, ABC is circumscribing a circle, the length of BC is \_\_\_\_\_cm.



29. If the angle between two tangents drawn from an external point P to a circle of radius a and centre O, is 60°, then find the length of OP. (AI 2017)

30. From an external point P, tangents PA and PB are drawn to a circle with centre O. If  $\langle PAB = 50^\circ$ , then find  $\langle AOB$ . (Delhi 2016)

31. In the given figure, PA and PB are tangents to the circle with centre O such that  $\langle APB = 50^{\circ}$ . Write the measure of  $\langle OAB$ .

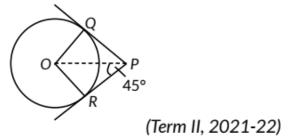




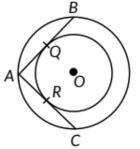
32. Two concentric circles of radii a and b (a > b) are given. Find the length of the chord of the larger circle which touches the smaller circle. (Foreign 2015)

## SAI (2 marks)

33. In Figure, PQ and PR are tangents to the circle centred at 0. If  $ZOPR = 45^{\circ}$ , then prove that ORPQ is a square.

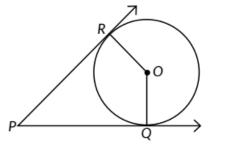


34. In Fig., there are two concentric circles with centre O. If ARC and AQB are tangents to the smaller circle from the point A lying on the larger circle, find the length of AC, if AQ = 5 cm.



(Term II, 2021-22)

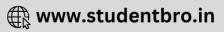
35. In Figure, O is the centre of the circle. PQ and PR are tangent segments. Show that the quadrilateral PQOR is cyclic.

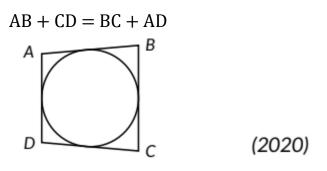




36. In figure, a quadrilateral ABCD is drawn to circumscribe a circle. Prove that







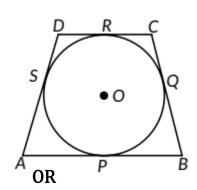
OR

A circle touches all the four sides of a quadrilateral ABCD. Prove that AB + CD = BC+DA (AI 2017)

#### OR

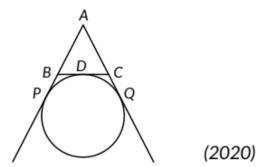
In the given figure, a quadrilateral ABCD is drawn to

circumscribe a circle, with centre O, in such a way that the sides AB, BC, CD and DA touch the circle at the points P, Q, R and S respectively. Prove that AB + CD = BC + DA. (AI 2016)



A quadrilateral is drawn to circumscribe a circle. Prove that the sums of opposite sides are equal. (Foreign 2014)

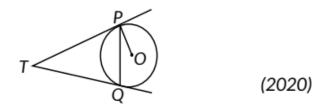
37. In figure, find the perimeter of AABC, if AP = 12 cm.



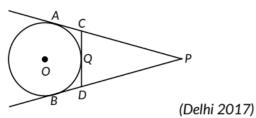
38. In figure, two tangents TP and TQ are drawn to a circle with centre O from an external point T. Prove that <PTQ=2<OPQ.

**CLICK HERE** 

🕀 www.studentbro.in

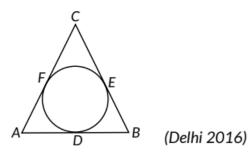


39. In the given figure, PA and PB are tangents to the circle from an external point P. CD is another tangent touching the circle at Q. If PA = 12 cm, QC = QD = 3 cm then find PC + PD.

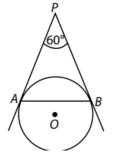


40. Prove that the tangents drawn at the end points of a chord of a circle make equal angles with the chord. (AI 2017)

41. In the given figure, a circle is inscribed in a AABC, such that it touches the sides AB, BC and CA at points D, E and F respectively. If the lengths of sides AB, BC and CA are 12 cm, 8 cm and 10 cm respectively, find the lengths of AD, BE and CF.



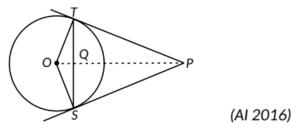
42. In the given figure, AP and BP are tangents to a circle with centre O, such that AP = 5 cm and  $\langle APB = 60^{\circ}$ . Find the length of chord AB.



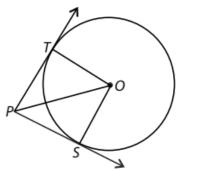
(Delhi 2016)



43. In the given figure, from an external point P, two tangents PT and PS are drawn to a circle with centre O and radius r. If OP=2r, show that  $ZOTS = ZOST = 30^{\circ}$ .



44. In the given figure, from a point P, two tangents PT and PS are drawn to a circle with centre O such that  $\langle SPT = 120^\circ$ . Prove that OP = 2PS.



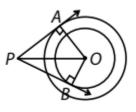
(Foreign 2016,

### OR

If from an external point P of a circle with centre O, two tangents PQ and PR are drawn such that ZQPR  $% \mathcal{A}$ 

=  $120^{\circ}$ , prove that 2PQ = PO. (Delhi 2014)


45. In the given figure, there are two concentric circles of radii 6 cm and 4 cm with centre O. If AP is a tangent to the larger circle and BP to the smaller circle and length of AP is 8 cm, find the length of BP. (Foreign 2016)

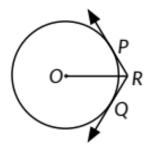


46. From a point T outside a circle of centre O, tangents TP and TQ are drawn to the circle. Prove that OT is the right bisector of line segment PQ. (Delhi 2015)

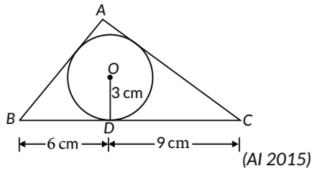
47. In the given figure, two tangents RQ and RP are drawn from an external point R to the circle with centre O. If <PRQ 120°, then prove that OR = PR + RQ. (AI 2015)

**CLICK HERE** 



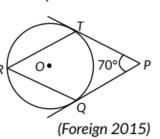


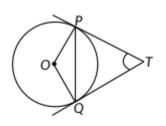
48. In the given figure, a . $\Delta$ ABC is drawn to circumscribe a circle of radius 3 cm, such that the segments BD and DC are respectively of lengths 6 cm and 9 cm. If the area of . $\Delta$ ABC is 54 cm<sup>2</sup>, then find the lengths of sides AB and AC



49. In the given figure O is the centre of a circle. PT and PQ are tangents to the circle from an external point P. If  $ZTPQ = 70^{\circ}$ , find /TRQ.

50. In the given figure PQ is a chord of length 8 cm of a circle of radius 5 cm. The tangents at P and Q intersect at a point T. Find the lengths of TP and TQ.



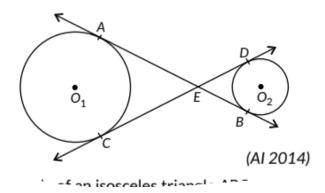


51. Prove that the line segment joining the points of contact of two parallel tangents of a circle, passes through its centre. (Delhi 2014)

52. In the given figure, common tangents AB and CD to the two circles with centres O, and  $O_2$  intersect at E. Prove that AB = CD.

**CLICK HERE** 

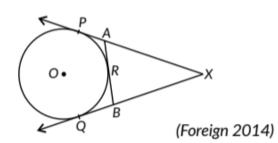
🕀 www.studentbro.in



53. The incircle of an isosceles triangle ABC, in which AB

= AC, touches the sides BC, CA and AB at D, E and F respectively. Prove that BD = DC. (AI 2014)

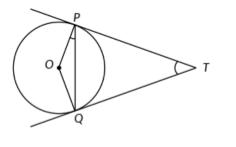
54. In the given figure, XP and XQ are two tangents to the circle with centre O, drawn from an external point X. ARB is another tangent, touching the circle at R. Prove that XA + AR = XB + BR.



### SA II (3 marks)

55. Two tangents TP and TQ are drawn to a circle with centre O from an external point T. Prove that <PTQ =2<OPQ.

(2023)

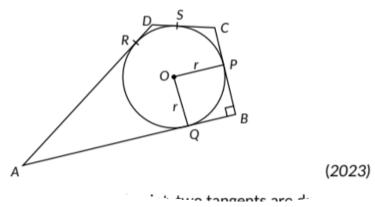


#### OR

Two tangents TP and TQ are drawn to a circle with centre O from an external point T. Prove that  $\langle PTQ = 2 \langle OPQ (Delhi 2017) \rangle$ 



56. In the given figure, a circle is inscribed in a quadrilateral ABCD in which ZB = 90°. If AD = 17 cm, AB = 20 cm and DS = 3 cm, then find the radius of the circle.

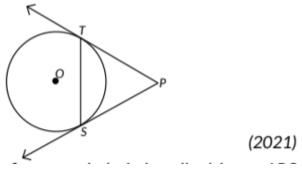


57. From an external point, two tangents are drawn to a circle. Prove that the line joining the external point to the centre of the circle bisects the angle between the two tangents. (2023)

58. Two concentric circles are of radii 5 cm and 3 cm. Find the length of the chord of the larger circle which touches the smaller circle. (2023)

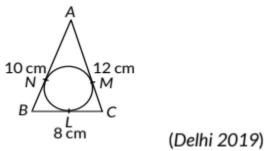
59. Prove that the angle between the two tangents drawn from an external point to a circle is supplementary to the angle subtended by the line- segment joining the points of contact at the centre. (2023)

60. In the given figure, PT and PS are tangents to a circle with centre O, from a point P, such that PT = 4 cm and  $TPS = 60^{\circ}$ . Find the length of the chord TS. Also, find the radius of the circle.





61. In the given figure, a circle is inscribed in a AABC having sides BC = 8 cm, AB = 10 cm and AC = 12 cm. Find the lengths BL, CM and AN.

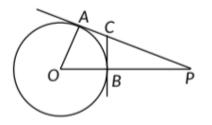


62. Prove that tangents drawn at the ends of a diameter of a circle are parallel.

63. (Al 2019, Delhi 2017, Foreign 2014)

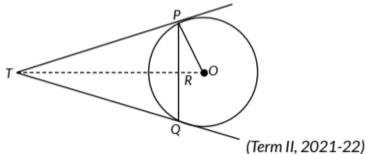
# LA(4/5/6 marks)

63. In Figure O is centre of a circle of radius 5 cm. PA and BC are tangents to the circle at A and B respectively. If OP 13 cm, then find the length of tangents PA and BC.



(Term II, 2021-22)

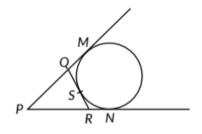
64. In fig. PQ is a chord of length 8 cm of a circle of radius 5 cm. The tangents at P and Q meet at a point T. Find the length of TP.



65. Prove that a parallelogram circumscribing a circle is a rhombus. (Term II, 2021-22, Delhi 2014)

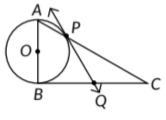
66. In fig, if a circle touches the side QR of APQR at S and extended sides PQ and PR at M and N, respectively, then





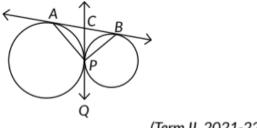
Prove that  $PM = \frac{1}{2}(PQ + QR + PR)$  (Term II, 2021-22,

67. In figure, a triangle ABC with ZB 90° is shown. Taking AB as diameter, a circle has been drawn intersecting AC at point P. Prove that the tangent drawn at point P bisects BC.



(Term II, 2021-22)

68. In figure, two circles touch externally at P. A common tangent touches them at A and B and another common tangent is at P, which meets the common tangent AB at C. Prove that/APB =  $90^{\circ}$ .



(Term II, 2021-22)

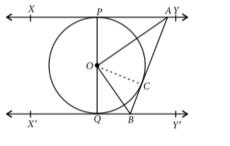
69. Prove that the length of tangents drawn from an external point to a circle are equal. (2018, Delhi 2017, 2016, 2015, 2014, AI 2017, 2016, 2015, Foreign 2016, 2015, 2014)

70. In the given figure, XY and X'Y' are two parallel tangents to a circle with centre O and another tangent AB with point of contact C, is intersecting XY at



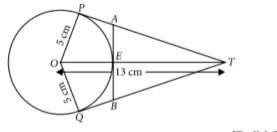


A and X'Y' at B. Prove that  $ZAOB = 90^{\circ}$ .



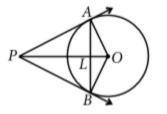
(AI 2017)

71. In the given figure, O is the centre of a circle of radius 5 cm. T is a point such that OT = 13 cm and OT intersects circle at E. If AB is a tangent to the circle at E, find the length of AB, where TP and TQ are two tangents to the circle.



(Delhi 2016)

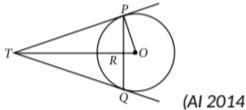
72. In the given figure, AB is a chord of a circle, with centre O, such that AB = 16 cm and radius of circle is 10 cm. Tangents at A and B intersect each other at P. Find the length of PA.



(Foreign 2016)

### OR

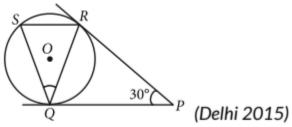
In the given figure, PQ is a chord of length 16 cm, of a circle of radius 10 cm. The tangents at P and Q intersect at a point T. Find the length of TP.





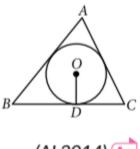


73. In the given figure, tangents PQ and PR are drawn from an external point P to a circle with centre O, such that  $\langle RPQ = 30^\circ$ . A chord RS is drawn parallel to the tangent PQ. Find  $\langle RQS$ .



74. Prove that opposite sides of a quadrilateral circumscribing a circle subtend supplementary angles at the centre of the circle. (AI 2014)

75. In the given figure, a triangle ABC is drawn to circumscribe a circle of radius 4 cm, such that the segments BD and DC are of lengths 8 cm and 6 cm respectively. Find the sides AB and AC.



(AI 2014) 🚺

# **CBSE Sample Questions**

## 10.2 Tangent to a Circle

## VSA (1 mark)

1. PQ is a tangent to a circle with centre O at point P. If  $\Delta$ OPQ is an isosceles triangle, then find <0QP. (2020-21)

# 10.3 Number of Tangents from a Point on a Circle

## MCQ

2. If two tangents inclined at an angle of  $60^{\circ}$  are drawn to a circle of radius 3 cm, then the length of each tangent is equal to

Get More Learning Materials Here : 📕

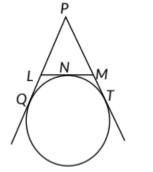




(a)	$\frac{3\sqrt{3}}{2}$ cm	(b) 3 cm	
(c)	6 cm	(d) 3√3 cm	(2022-23)

### VSA (1 mark)

3. If PQ = 28 cm, then find the perimeter of  $\Delta PLM$ .



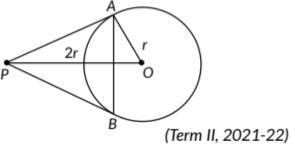
(2020-21)

4. If two tangents are inclined at 60° are drawn to a circle of radius 3 cm, then find length of each tangent. (2020-21)

## SAI (2 marks)

5. In the given figure, O is the centre of circle. Find <AQB, given that PA and PB are tangents to the circle and  $<APB = 75^{\circ}$ .

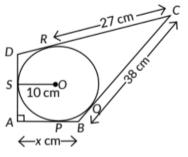
6. From a point P, two tangents PA and PB are drawn to a circle C(0, r). If OP = 2r, then find <APB. What type of triangle is APB?







7. In the figure, quadrilateral ABCD is circumscribing a circle with centre 0 and AD AB. If radius of incircle is 10 cm, then the value of x is

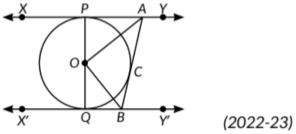


(2020-21)

# SA II (3 marks)

8. Prove that a parallelogram circumscribing a circle is a rhombus. (2022-23)

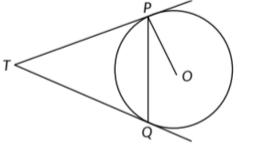
9. In the figure XY and X'Y' are two parallel tangents to a circle with centre O and another tangent AB with point of contact C interesting XY at A and X'Y' at B, what is the measure of <AOB.



# LA (4/5/6 marks)

10. Prove that the angle between the two tangents drawn from an external point to a circle is supplementary to the angle subtended by the line segment joining the points of contact to the centre. (Term II, 2021-22)

11. Two tangents TP and TQ are drawn to a circle with centre O from an external point T. Prove that <PTQ=2<0PQ.



(Term II, 2021-22)

Get More Learning Materials Here :

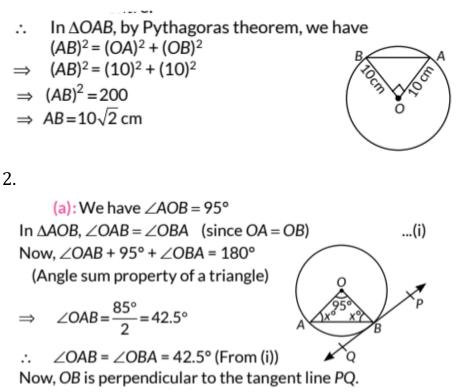




# SOLUTIONS

# **Previous Years' CBSE Board Questions**

1. (b): Let AB is a chord of circle which subtends right angle at its centre.



$$= \langle QBO = 90^{\circ}$$
$$= \langle ABO + \langle ABQ = 90^{\circ}$$
$$= 42.5^{\circ} + \langle ABQ = 90^{\circ}$$
$$= \langle ABQ = 47.5^{\circ}$$

3. (a): Draw OAI TA. In  $\Delta$ OTA, <OAT = 90° (:- Tangent to a circle is perpendicular to the radius passing through the point of contact) and <OTA = 30°

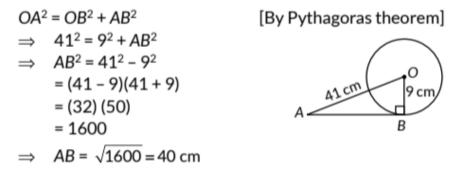
$$\therefore \quad \frac{TA}{OT} = \cos 30^\circ \implies TA = 4\cos 30^\circ = 4 \times \frac{\sqrt{3}}{2}$$
$$TA = 2\sqrt{3} \text{ cm}$$

Get More Learning Materials Here :



4. (d): Since,  $\langle TPO = 25^{\circ} \text{ and } \langle OTP = 90^{\circ}$ (:- Radius is perpendicular to the tangent T)  $x = \langle OTP + \langle TPO = 90^{\circ} + 25^{\circ} = 115^{\circ}$ 

5. (a): OB AB [As tangent to a circle is perpendicular to the radius through the point of the contact] In  $\Delta OAB$ ,



6. (c): PR is tangent which touches circle at point P.

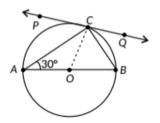
So, < OPR 90°  $<0PQ=90^{\circ} - <RPQ = 90^{\circ} - 50^{\circ} 40^{\circ}$ In,  $\Delta POQ$ , OP=OQ (Radii of circle) So,  $<00P = <0PQ = 40^{\circ}$  $:- < POO = 180^{\circ} - 40^{\circ} - 40^{\circ} = 100^{\circ}$ 7. - 100 (a): In  $\triangle OAB$ , OA = OB(: Radius of a circle are equal)  $\angle OAB = \angle OBA$ ...(i) *.*.. (.: Angles opposite to equal sides are equal) Now, by angle sum property of a triangle  $\angle OAB + \angle ABO + \angle AOB = 180^{\circ}$  $\Rightarrow \angle ABO + \angle ABO + 100^\circ = 180^\circ$ (Using (i))  $2\angle ABO = 180^{\circ} - 100^{\circ} = 80^{\circ}$  $\Rightarrow$  $\angle ABO = \frac{80^\circ}{2} = 40^\circ$ Here, OBP = 90° (Radius is perpendicular to tangent at point of contact)  $\angle OBA + \angle ABP = 90^{\circ}$  $\Rightarrow$  $\Rightarrow$  40° +  $\angle ABP = 90°$  $\Rightarrow \angle ABP = 90^\circ - 40^\circ = 50^\circ$ 

Get More Learning Materials Here : 📕





### 8. Construction: Join OC Now, in $\triangle AOC$ , AO = OC (radii of same circle)



 $\angle OAC = \angle OCA = 30^{\circ}$  $\Rightarrow$ [Angles opposite to equal sides are equal ] Also, ∠OCP = 90° [Tangent to a circle is  $\perp$  to radius at point of contact]  $\angle PCA + \angle OCA = 90^{\circ}$ *.*..

 $\angle PCA + 30^\circ = 90^\circ \implies \angle PCA = 60^\circ$  $\Rightarrow$ 

9.

Given, ∠BOC = 130° Since, AC is a tangent to the circle at A  $\angle OAC = 90^{\circ}$  [:: Radius is perpendicular to *.*.. the tangent at point of contact] Now,  $\angle AOC + \angle BOC = 180^{\circ}$ [Linear pair]  $\angle AOC = 180^{\circ} - 130^{\circ} = 50^{\circ}$  $\Rightarrow$ In  $\triangle AOC$ ,  $\angle AOC + \angle ACO + \angle OAC = 180^{\circ}$ [Angle sum property]  $\angle ACO = 180^{\circ} - 50^{\circ} - 90^{\circ} = 40^{\circ}$  $\Rightarrow$ 

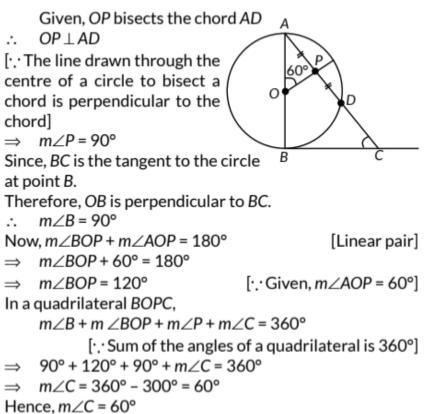
10.

Given,  $\angle QPT = 60^{\circ}$ OP is the radius of the circle ÷  $\angle OPT = 90^{\circ}$  (:: Tangent is perpendicular to the *.*.. radius through the point of contact.)  $\angle OPQ = \angle OPT - \angle QPT = 90^\circ - 60^\circ = 30^\circ$  $\Rightarrow$ i.e.,  $\angle OPQ = \angle OQP = 30^{\circ}$ (:: OP = OQ) In △OPQ, ∠POQ = 180° - (30° + 30°) = 120° Now, reflex ∠POQ = 360° - 120° = 240° As, we know that

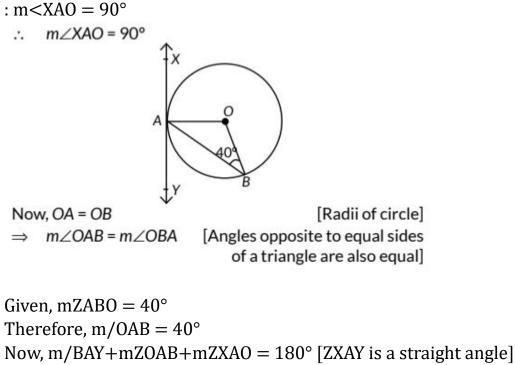
$$\Rightarrow \angle PRQ = \left(\frac{240}{2}\right)^\circ = 120^\circ$$



#### 11.



12. Since, XAY is a tangent to the circle centred at O. Therefore, OA is perpendicular to XAY



Get More Learning Materials Here :





$$m < BAY + 40^{\circ} + 90^{\circ} = 180^{\circ}$$
  

$$\Rightarrow m < BAY = 180^{\circ} - 130^{\circ} = 50^{\circ}$$
  
Now, in  $\Delta AOB$ ,  

$$m < AOB + mZOAB + mZOBA = 180^{\circ} [Angle sum property]$$
  

$$\Rightarrow m < AOB + 40^{\circ} + 40^{\circ} = 180^{\circ}$$
  

$$\Rightarrow m < AOB + 80^{\circ} = 180^{\circ}$$
  

$$\Rightarrow m < AOB = 180^{\circ} - 80^{\circ} = 100^{\circ}$$

13. Since angle subtended by an arc at the centre is double the angle subtended by the same arc at the remaining part of the circle.

:- 
$$2 < ABQ = < AOQ$$
  
 $\Rightarrow \ \angle ABT = \frac{58^{\circ}}{2} \Rightarrow \ \angle ABT = 29^{\circ}$   
Also,  $\angle BAT = 90^{\circ}$  ( $\therefore$  Tangent is perpendicular to the radius  
through the point of contact)  
In  $\triangle ABT$ ,  $\angle ABT + \angle BAT + \angle ATB = 180^{\circ}$   
 $\Rightarrow 29^{\circ} + 90^{\circ} + \angle ATQ = 180^{\circ}$   
 $\Rightarrow \angle ATQ = 180^{\circ} - 119^{\circ} = 61^{\circ}$ 

14.

(a): Given, 
$$\angle ABO = 30^\circ$$
,  $OA = 75 \text{ cm}$   
In  $\triangle OAB$ ,  $\tan 30^\circ = \frac{OA}{AB}$   
 $\Rightarrow \frac{1}{\sqrt{3}} = \frac{75}{AB} \Rightarrow AB = 75\sqrt{3} \text{ cm}$   
(b) In  $\triangle OAB$ ,  $\sin 30^\circ = \frac{OA}{OB}$   
 $\Rightarrow \frac{1}{2} = \frac{75}{OB} \Rightarrow OB = 150 \text{ cm}$   
(c) In  $\triangle OAB$ ,  $PQ ||OA$   
 $\frac{QB}{QO} = \frac{BP}{AP}$   
 $\Rightarrow \frac{150-75}{75} = \frac{AB}{AP} - 1 \Rightarrow 2 = \frac{AB}{AP} = \frac{75\sqrt{3}}{AP}$   
 $\Rightarrow AP = 75 \times \frac{\sqrt{3}}{2} \Rightarrow AP = \frac{75\sqrt{3}}{2} \text{ cm}$ 



OA = OQ = 75 cm In  $\triangle OAB$ , We have, PQ||OAIn  $\triangle BQP$  and  $\triangle BOA$   $\angle BQP = \angle BOA$  (corresponding angles)  $\angle B = \angle B$  (common)  $\therefore \quad \Delta BQP \sim \Delta BOA$  (By AA similarity)  $\therefore \quad \frac{BQ}{BO} = \frac{QP}{OA} = \frac{BP}{BA}$   $\Rightarrow \quad \frac{PQ}{75} = \frac{AB - AP}{AB}$   $\Rightarrow \quad \frac{PQ}{75} = 1 - \frac{AP}{AB}$   $\Rightarrow \quad \frac{PQ}{75} = 1 - \frac{75\sqrt{3}}{2 \times 75\sqrt{3}}$   $\Rightarrow \quad \frac{PQ}{75} = \frac{1}{2} \quad \therefore PQ = \frac{75}{2} = 37.5$  $\Rightarrow PQ = 37.5$  cm

15. Given: Two circles with centres O and O' of radii 2r and r respectively, touch each other internally at A. AB is the chord of bigger circle touches the smaller circle at C. To prove : C bisects AB i.e., AC = CB Here, for smaller circle (0', r)

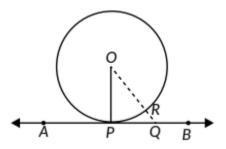
 $\angle ACO = 90^{\circ}$ [:: Angle in a semicircle is 90°] ::  $OC \perp AC$ Now, in bigger circle (O, 2r) Since, AB is a chord and  $OC \perp AB$ .  $\Rightarrow AC = CB$ [:: Perpendicular drawn from centre of the circle to a chord bisects the chord] Hence, C bisects the chord AB.

OR

(: Radius)



16. Given: A circle C(O, r) and a tangent AB at a point P. To prove : OP AB. Construction:- Take any point Q, other than P, on the tangent AB. Join OQ. Suppose OQ meets the circle at R.



Proof: We know that among all line segments joining the point O to a point on AB, the shortest one is perpendicular to AB. So, to prove that OP AB, it is sufficient to prove that OP is shorter than any other segment joining O to any point of AB. Clearly, OP=OR [radii of the same circle]

Now,  $OQ = OR + RQ \Rightarrow OQ > OR$ 

$$\Rightarrow 0Q > 0P [:- 0P=0R]$$

 $\Rightarrow 0P < 0Q$ 

Thus, OP is shorter than any other segment joining O to any point of AB. Hence, OP AB.

17. Given Two equal circles O and O' touching each other at X. AC is tangent to the circle with centre O. <ADO' = 90°

To find:  $\frac{DO'}{CO}$ Solution: Let AO' = O'X = XO = r  $\therefore$  Tangent to a circle is always perpendicular to its radius at the point of contact.  $\therefore \ \angle ACO = 90^{\circ}$ In  $\triangle ADO'$  and  $\triangle ACO$   $\angle DAO' = \angle CAO$  [Common]  $\angle ADO' = \angle ACO$  [Each 90°]  $\therefore \ \triangle ADO' \sim \triangle ACO$  (AA similarity criteria)  $\Rightarrow \ \frac{DO'}{CO} = \frac{AO'}{AO} = \frac{r}{3r} = \frac{1}{3}$ 

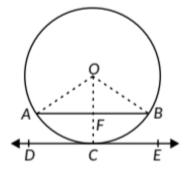
18. Given: A circle with centre O and C is the mid point of arc ACB and DE is a tangent to the circle. To prove : AB || DE Construction: Join OA, OB and OC.

CL

Get More Learning Materials Here :



Proof Since C is the midpoint of arc AB.



 $\angle AOF = \angle BOF$ *.*.. (:: OA and OB are equally inclined with OC) Now, in  $\triangle OAF$  and  $\triangle OBF$ , OA = OB(Radii of the circle)  $\angle AOF = \angle BOF$ (Proved above) OF = OF(Common) *.*..  $\triangle OAF \cong \triangle OBF$ (By SAS criterion) ∠AFO = ∠BFO (By CPCT)  $\Rightarrow$ Now,  $\angle AFO + \angle BFO = 180^{\circ}$ (Linear pair)  $2\angle AFO = 180^\circ \Rightarrow \angle AFO = 90^\circ$  $\Rightarrow$ Also, ∠OCD = 90° Tangent is perpendicular to radius through the point of contact. (Each 90°) ∠AFO = ∠OCD *.*.. But these are corresponding angles ... AB || DE

Get More Learning Materials Here :





19.

Given : O is the centre of the circle and TP is the tangent to circle and  $\angle PBT = 30^{\circ}$ 

To prove :  $\frac{BA}{AT} = \frac{2}{1}$ Construction : Join OP Proof :  $\angle BPA = 90^{\circ}$ (Angle in a semi circle) In  $\triangle BPA$ ,  $\angle P + \angle PBA + \angle BAP = 180^{\circ}$ [Angle sum property] 90° + 30° + ∠BAP = 180°  $\Rightarrow$  $\angle BAP = 60^{\circ}$  $\Rightarrow$ Also, ∠OPT = 90° And OP = OA(Radii of same circle) ...(i)  $\angle OAP = \angle OPA = 60^{\circ}$ ÷. ...(ii) ∠APT = 90° - 60° = 30°  $\Rightarrow$ Now,  $\angle OAP + \angle PAT = 180^{\circ}$ (Linear pair) 60° + ∠PAT = 180°  $\Rightarrow$ [Using (ii)] ∠PAT = 120°  $\Rightarrow$ In  $\triangle PAT$ ,  $\angle PAT + \angle APT + \angle PTA = 180^{\circ}$ 120° + 30° + ∠PTA = 180°  $\Rightarrow$ ∠PTA = 30°  $\Rightarrow$  $\Rightarrow$  PA = AT ...(iii) Also in  $\triangle OAP$ .  $\angle AOP = 180^{\circ} - 60^{\circ} - 60^{\circ} = 60^{\circ}$ *.*..  $\angle AOP = \angle OPA \Rightarrow$ PA = OA...(iv) Hence, PA = AT = OA = OP [Using (i), (iii) and (iv)]Now, BA = BO + OA = 2OA (:: OA = OB)  $\Rightarrow$  BA = 2AT (:: OA = AT)  $\Rightarrow \frac{BA}{AT} = \frac{2}{1}$ 

20.

(b): Join OR. We know that, tangent to a circle is  $\perp$ to radius at the point of contact. So, OQ  $\perp$  PQ and OR  $\perp$  PR. Also,  $\angle QPR = 90^{\circ}$ Now, in quadrilateral OQPR,  $\angle QOR = 360^{\circ} - (90^{\circ} + 90^{\circ} + 90^{\circ})$   $= 90^{\circ}$  (By angle sum property of a quadrilateral) Now,  $\angle PQO = \angle QOR = \angle ORP = \angle RPQ = 90^{\circ}$ Also, PQ = PR ( $\therefore$  Tangents drawn from an external point are equal)

Get More Learning Materials Here : 📕



.. PQOR is a square. Hence, PQ OQ = 4 cm

21. (a): In quadrilateral AOBP <AOB+<OBP + <APB+<OAP = 360°  $\Rightarrow$  ZAOB+90° +90° +80° 360° [:- OAL PA and OBL PB)  $\Rightarrow$  AOB = 360°-260° = 100°

22. (b): It is known that the length of the tangents drawn from an external point to a circle are equal.

.. QP = PT = 3.8 cm and PR = PT = 3.8 cm Now, QR = QP+PR = 3.8 cm +3.8 cm = 7.6 cm

23. (b): Given,  $\langle QPR = 46^{\circ}$ 

We have, OQ PQ and OR 1 RP [:: Radius isto the tangent through the point of contact]

 $= 0QPZORP = 90^{\circ}$ 

In quadrilateral PQOR, we have

<OQP+<QPR+<PRO+<ROQ = 360°

 $= 90^{\circ} + 46^{\circ} + 90^{\circ} + = < ROQ = 360^{\circ}$ 

 $= ROQ = 360^{\circ} - 226^{\circ} = 134^{\circ}$ 

24.

(d) : Let common tangent at P meets the tangent AB at R. В Since, tangents drawn from an external point to a circle are equal. **°**O1 0 AR = RP*.*.. and BR = RP $\Rightarrow \angle RAP = \angle RPA = x (say) ...(i)$ and  $\angle RBP = \angle RPB = y$  (say) ...(ii) Now,  $\angle ARP + \angle BRP = 180^{\circ}$ [Linear pair] ...(\*) In  $\triangle ARP$ ,  $\angle ARP + \angle RPA + \angle RAP = 180^{\circ}$ ...(iii) and in  $\triangle BRP$ ,  $\angle BRP + \angle RPB + \angle RBP = 180^{\circ}$ ...(iv) Adding (iii) and (iv), we get  $\angle ARP + x + x + \angle BRP + y + y = 360^{\circ}$ [Using (i) & (ii)]  $\Rightarrow \angle ARP + \angle BRP + 2x + 2y = 360^{\circ}$  $\Rightarrow$  2(x + y) = 360° - 180° = 180° [Using (\*)]  $\Rightarrow x + y = 90^{\circ}$ *i.e.*,  $\angle RPA + \angle RPB = 90^\circ \implies \angle APB = 90^\circ$ 



25. (b):We know, tangents drawn from an external point to the circle aree qual in length.

i.e., AP = AS, BP = BQ, CQ = CR, DR = DSSo, CR=CQ CQ = 3 cmNow,  $BC = 7 cm \Rightarrow CQ+BQ = 7 cm$  $\Rightarrow BQ (7-3)cm = 4 cm$ Also,  $BQ = BP \Rightarrow BP = 4 cm$ Also, ASAP and  $AS = 5 cm \Rightarrow AP = 5 cm$ AB=AP+PB = (5+4) cm = 9 cmSo, x = 9

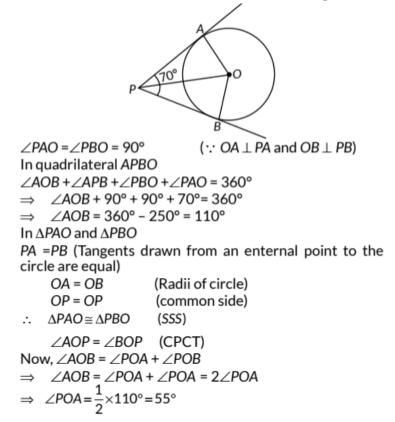
26. (c): Let chord AB of larger circle is a tangent to the smaller circle.

 $\therefore OC \perp AB$ In right  $\triangle OAC$ ,  $(OA)^2 = (OC)^2 + (AC)^2$   $\Rightarrow (5)^2 = (3)^2 + (AC)^2$   $\Rightarrow AC^2 = 25 - 9 = 16$   $\Rightarrow AC = 4 \text{ cm}$ As, perpendicular drawn from the

centre to the chord bisects the chord.

:. Length of chord  $AB = (2 \times 4)$  cm = 8 cm

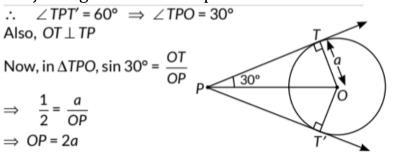
27. Given  $APB = 70^\circ$ , PA and PB are tangents to the circle.



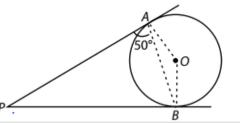


28. Lengths of tangents drawn from an external point to the circle are equal. :- AP = AR = 4 cm, BP = BQ = 3 cm and CQCRCA - AR-11-4=7cm :- BC=BQ+CQ=3+7 = 10 cm

29. Since, tangents drawn from an external point are equally inclined to the line joining centre to that point.



30. Given, PA and PB are tangents to a circle and ZPAB =  $50^\circ$ 



Since, tangent at any point of a circle is perpendicular to the radius through the point of contact.

*i.e.*  $OA \perp PA$  and  $OB \perp PB \Rightarrow \angle OAP = \angle OBP = 90^{\circ}$   $\therefore \quad \angle OAB = \angle OAP - \angle PAB$   $= 90^{\circ} - 50^{\circ} = 40^{\circ} = \angle OBA$  ( $\because OA = OB$ )  $In \triangle AOB, \angle AOB = 180^{\circ} - 40^{\circ} - 40^{\circ} = 100^{\circ}$ 

31. PA = PB

(Tangents drawn from external point are equal)

 $\Rightarrow \ \angle ABP = \angle BAP = x(say)$ ( $\because$  Angles opposite to equal sides are equal)  $\ln \triangle APB,$   $50^{\circ} + x + x = 180^{\circ}$   $\Rightarrow \ 2x = 130^{\circ}$   $\Rightarrow \ x = 65^{\circ}$ Now,  $\angle OAP = 90^{\circ}$ ( $\because$  Tangent is perpendicular to the radius through the point of contact)

```
\therefore \quad \angle OAB = 90^\circ - 65^\circ = 25^\circ
```

32. Let 0 be the centre of concentric circles and AB be the chord for circle C, and tangent for circle C<sub>2</sub>. Let P be the point where AB meets C<sub>2</sub>. Join 0 to A and 0 to P. :- Tangent at any point is perpendicular to the radius through the point of contact.  $\therefore \ \angle OPA = 90^{\circ}$ Now, in  $\triangle OPA$ ,  $OA^2 = OP^2 + AP^2$  $\Rightarrow a^2 = b^2 + AP^2$ 

[:: OA = a, OP = b] ⇒ AP =  $\sqrt{a^2 - b^2}$ We know that, AB = 2AP ⇒ AB =  $2\sqrt{a^2 - b^2}$ .





33.



34. Given, AQ=5 cm

AQ=AR = 5 cm (Tangents drawn from an external point to the circle are equal) Now, AC = AR + RC (OR is a perpendicular bisector of AC .. AR = RC)  $\Rightarrow AC = 10 \text{ cm}$ 





35. Given: PQ and PR are tangents from an external point P. To prove : PQOR is a cyclic quadrilateral. Proof OR and OQ are the radius of circle centred at O, and PR and PQ are tangents.

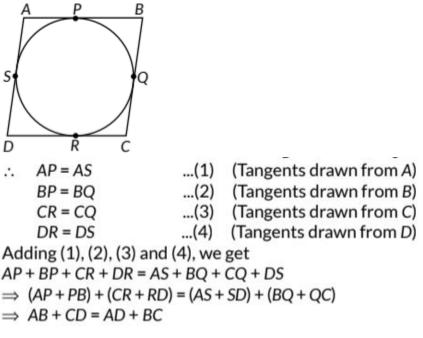
.. < ORP 90° and < OQP = 90° In quadrilateral PQOR, we have <P+<R+<O+<Q=360°

$$\Rightarrow < P+90^{\circ} + < 0+90^{\circ} = 360^{\circ}$$

 $\Rightarrow ZP+20=360^{\circ}-180^{\circ}\ 180^{\circ}$ 

ZP and 20 are opposite angles of quadrilateral which are supplementary. :- PQOR is a cyclic quadrilateral.

36. Let the circle touches the sides AB, BC, CD and DA of quadrilateral ABCD at P, Q, R and S respectively. Since, lengths of tangents drawn from an external point to the circle are equal.



37. As we know that, tangents drawn from an external point are equal in length.

:- BP = BD and CD = CQ ...(i) Also, AP = AQ= 12 cm  $\Rightarrow$  AB+BP = 12 cm and AC+ CQ = 12 cm  $\Rightarrow$  AB+ BD = 12 cm AC+ CD = 12 cm ... (ii) [Using (i)] Now, perimeter of AABC = AB + BC + CA =AB+BD+DC+AC= 12+12 [Using (ii)]= 24 cm

38. Since, tangents drawn from an external point are equal. :- TP = TQ=  $\langle TPQ = ZTQP ...(i)$  (:- Angles opposite to equal sides are equal) In  $\Delta TPQ$ ,  $\langle PTQ + \langle TQP + \langle TPQ = 180^{\circ}$ =  $\langle PTQ + \langle TPQ + \langle TPQ = 180^{\circ}$  [Using (i)] =  $\langle PTQ + 2 \langle TPQ = 180^{\circ}$ =  $\langle PTQ = 180^{\circ} - 2 \langle TPQ ...(ii)$ 

Now, ZOPT 90° (:- Tangent is perpendicular to the radius through the point of contact)

:- <TPQ=90° - <OPQ ...(iii) From (ii) and (iii), <PTQ = 180° -2(90° - <OPQ) = 180° - 180° +2 <OPQ = 2 <OPQ

```
39. As we know that, tangents drawn from an external
```

point are equal in length.

```
:- QC=CA; QD = BD and PA = PB
Since QC QD = 3 cm (given)
= CA = BD = 3 cm
Also, PC = PA - AC
= PC (12-3) cm = 9 cm
Similarly PD = 9 cm
:- PC + PD=9+9 = 18 cm
```

40. Given: Tangents PA and PB are drawn at end points of a chord AB of a circle C(0, r).

To prove: Tangents PA and PB make equal angles with the chord AB i.e.,

<PAB = <PBA

Proof: Since, lengths of tangents drawn from an external point to the circle are equal.

.. PA = PB

= <PAB = ZPBA (:- Angles opposite to equal sides are equal)





41. Let 
$$AD = x => AF = x$$
  
[:- Tangents drawn from an external point to the circle are equal in lengths]  
..  $BD = BE = 12$ -x (...  $AB = 12$  cm)  
and  $FC = CE = 10$ -x (...  $AC = 10$  cm)  
But  $BC = 8$  cm (Given)  
:-  $10$ -x+ $12$ -x= $8$   
 $= -2x+22=8 \Rightarrow 2x=14 \Rightarrow x=7$   
Hence, length of  $AD = 7$  cm  
Length of  $BE = 12$ - $7=5$  cm  
Length of  $CF = 10$ - $7=3$  cm  
42. Given, PA and PB are tangents from an external point P.  
PA = PB = 5 cm  
 $=   
(:- Angles opposite to equal sides are equal)  
In APB, by angle sum property  
 $$= \Delta PAB$  is an equilateral triangle.  
:-  $AB = PB = PA = 5$  cm$$ 

43.

In  $\triangle OTP$ , OT = r, OP = 2r [Given]  $\angle OTP = 90^{\circ}[Radius is perpendicular to tangent at the$ point of contact] Let  $\angle TPO = \theta$  $\therefore \sin\theta = \frac{OT}{OP} = \frac{r}{2r} = \frac{1}{2}$  $\theta = 30^{\circ}$  $\Rightarrow$ In  $\triangle TOP$ ,  $\angle TOP = 60^{\circ}$ [By angle sum property] *.*..  $\angle TOP = \angle SOP$ [As  $\Delta$ 's are congruent]  $\angle$ SOP = 60°  $\therefore$   $\angle$ TOS = 120°  $\Rightarrow$ In  $\triangle OTS$ , as OT = OS(Radii of same circle)  $\angle OST = \angle OTS$ *.*..

Now, ZOTS + ZOST+ZSOT =  $180^{\circ}$  $\Rightarrow 2/OST + 120^{\circ} = 180^{\circ} :- <OTS = <OST = 30^{\circ}$ 

44. Given,  $\langle SPT = 120^{\circ}$ Since, radius is perpendicular to the tangent at the point of contact. ..  $\langle OSP = 90^{\circ}$  Also, ZSPO= 60° [:- Tangents drawn to a circle from an external





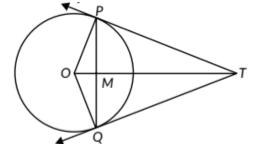
point are equally inclined to the segment, joining the centre to that point]

In 
$$\triangle SPO$$
,  $\cos 60^\circ = \frac{PS}{OP} \Rightarrow \frac{1}{2} = \frac{PS}{OP} \Rightarrow OP = 2PS$   
45. In right AAOP,  $OP2 = AP^2 + OA^2 = 82 + 6^2 = 100$   
In right ABOP,  $OP^2 = BP^2 + OB^2$ 

 $\Rightarrow 100 \text{ BP}^2 + 4^2$ 

 $\Rightarrow$  BP2 = 100-16=84  $\Rightarrow$  BP = 2 $\sqrt{21}$ cm

46. Given: A circle with centre O, two tangents TP and TQ drawn from external point T to the circle.



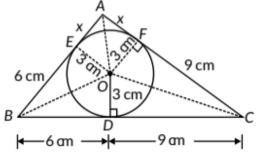
To prove : OT is right bisector of PQ i.e,  $\angle TMP = 90^\circ$ , PM = MQ Proof : In  $\Delta TPM$  and  $\Delta TQM$ , we have TP = TQ (:: Tangents drawn from an external point are equal) TM = TM (Common)  $\angle$ MTP =  $\angle$ MTQ [:: TP and TQ are equally inclined to OT]  $\Delta TPM \cong \Delta TQM$ (By SAS congruency) *.*..  $\Rightarrow$  PM = MQ (By CPCT) ...(i) Also,  $\angle TMP = \angle TMQ$ (By CPCT) ...(ii) But  $\angle TMP + \angle TMQ = 180^{\circ}$ [Linear Pair]  $\Rightarrow 2 \angle TMP = 180^\circ \Rightarrow$  $\angle TMP = 90^{\circ}$ Hence, OT is the right bisector of line segment PQ.

47. Given: Two tangents PR and QR are drawn from an external point R and ZPRQ =  $120^{\circ}$ To prove : OR = PR + RQ. Construction: Join OP and OQ. Proof: In  $\Delta$ OPR and  $\Delta$ OQR, OP = OQ (Radii of the circle) <OPR = <OQR =  $90^{\circ}$  ( $\cdot$ . Radius is perpendicular to the tangent at the point of contact) RP=RQ (Tangents from an external point are equal)





48. Let E and F be the points where the tangents AB and AC touches the circle respectively. Join OE and OF. Now, radius is perpendicular to tangent at the point of contact.



So,  $OD \perp BC$ ,  $OE \perp AB$  and  $OF \perp AC$ .

Join OA, OB and OC.

Since, tangents drawn from an external point to a circle are equal.

 $\therefore BD = BE = 6 \text{ cm}, CD = CF = 9 \text{ cm} \text{ and } AE = AF = x \text{ cm} \text{ (say)}$ Now, area of  $\triangle ABC$  = area of  $\triangle AOB$  + area of  $\triangle BOC$ + area of  $\triangle AOC$ 

$$\Rightarrow 54 = \frac{1}{2} \times AB \times OE + \frac{1}{2} \times BC \times OD + \frac{1}{2} \times AC \times OF$$
  

$$\Rightarrow 54 = \frac{1}{2} \times (x+6) \times 3 + \frac{1}{2} \times 15 \times 3 + \frac{1}{2} \times (x+9) \times 3$$
  

$$\Rightarrow 54 = \frac{1}{2} \times (3x+18+45+3x+27)$$
  

$$\Rightarrow 6x + 90 = 108 \Rightarrow 6x = 108 - 90 = 18 \Rightarrow x = \frac{18}{6} = 3$$
  

$$\Rightarrow AB = 3 + 6 = 9 \text{ cm} \text{ and } AC = 3 + 9 = 12 \text{ cm}$$

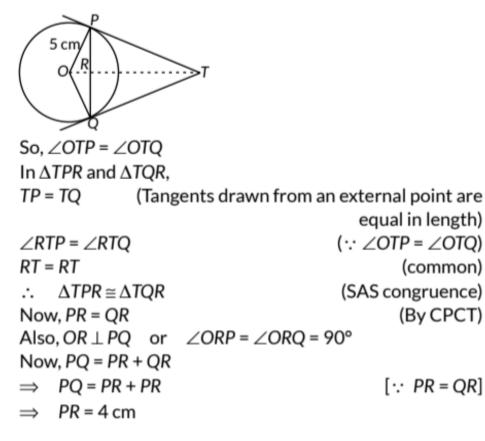
49.

Given : O is the centre of a circle. PT and PQ are tangents to 70°00-P the circle from an external point P.  $\angle TPQ = 70^{\circ}$ Construction: Join T to O and Q to O  $\therefore$  OT  $\perp$  PT and OQ  $\perp$  QP  $\therefore$   $\angle$  OTP =  $\angle$  OQP = 90° In guadrilateral PTOQ.  $\angle OTP + \angle OQP + \angle TOQ + \angle TPQ = 360^{\circ}$ 90° + 90° + ∠TOQ + 70° = 360°  $\Rightarrow$  $\angle TOQ + 70^\circ = 180^\circ \Rightarrow \angle TOQ = 110^\circ$  $\Rightarrow$ Also,  $\angle TOQ = 2 \angle TRQ$ [:: Angle subtended by an arc at centre of the circle is double the angle subtended by the same arc at the remaining part of the circle]

$$\therefore \quad 110^\circ = 2 \angle TRQ \implies \angle TRQ = \frac{110^\circ}{2} = 55^\circ$$

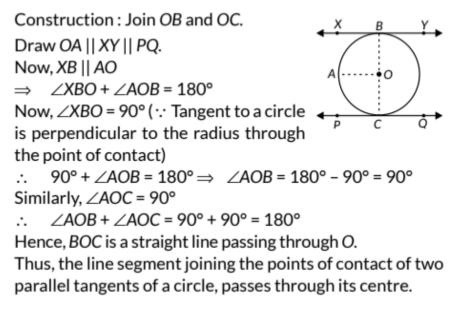
50. Join OT and let PQ intersect OT at R. We know that, tangents drawn to a circle from an external point are equally inclined to the segment, joining the centre to that point.

**CLICK HERE** 



Now, in 
$$\triangle OPR$$
,  $OR^2 + PR^2 = OP^2$   
 $\Rightarrow OR^2 = OP^2 - PR^2$   
 $\Rightarrow OR^2 = 5^2 - 4^2 \Rightarrow OR = 3 \text{ cm}$   
Let  $RT = x$   
In  $\triangle PRT$ ,  $PT^2 = PR^2 + RT^2 = 4^2 + x^2 = 16 + x^2$   
In  $\triangle OPT$ ,  $PT^2 = OT^2 - OP^2$   
 $\Rightarrow 16 + x^2 = (3 + x)^2 - 5^2 \Rightarrow 16 + x^2 = 9 + 6x + x^2 - 25$   
 $\Rightarrow 6x = 32 \Rightarrow x = \frac{32}{6} = \frac{16}{3}$   
 $\therefore PT^2 = 16 + (\frac{16}{3})^2 \Rightarrow PT^2 = 16 + \frac{256}{9}$   
 $\Rightarrow PT^2 = \frac{144 + 256}{9} = \frac{400}{9} \Rightarrow PT = \sqrt{\frac{400}{9}} = \frac{20}{3} \text{ cm}$   
So,  $TP = TQ = \frac{20}{3} \text{ cm}$ 

51. Let XBY and PCQ be two parallel tangents to a circle with centre 0.



52. Since, we know that tangents drawn from an external point are equal in length.

.. AE = EC and ED = EB ...(i)Now, AB = AE+EB ...(ii)



Using (i) in (ii), we get AB = CE + ED = CD $\Rightarrow AB = CD$ 

53. Since, tangents drawn from an external point are equal in length :- AF = AE, BF = BD, CD = CEand AB = AC (given) ...(i) Now, subtracting AF on both the sides of (i) AB - AF = AC-AF = AB - AF-AC-AE [:: AF = AE] = BF = EC= BD = CD [:: BF = BD, EC = CD]

54. Since lengths of tangents drawn from an exterior point to a circle are equal.

```
:- XP = XQ ...(i), APAR ...(ii), BQ = BR ...(iii)
From (i), XP = XQ
= XA+AP = XB+BQ
= XA + AR = XB+ BR [Using (ii) and (iii)]
55. Since, tangents drawn from an external point are equal.
:-TP = TQ
+ <TPO = <TOP ...(i)
(. Angles opposite to equal sides are equal)
In TPQ,
<PTQ+<TQP+<TPQ = 180°
\Rightarrow \langle PTQ + \langle TPQ + \langle TPQ = 180^{\circ} [Using (i)] \rangle
\Rightarrow < PTQ + 2 < TPQ = 180^{\circ}
\Rightarrow \langle PTQ = 180^{\circ} - 2 \langle TPQ \dots (ii) \rangle
Now, < OPT = 90° (:- Tangent is perpendicular to the radius through the point
of contact)
:- <TPQ=90° - <OPQ ...(iii)
From (ii) and (iii), <PTQ = 180° - 2(90° - <OPQ)
= 180^{\circ} 180^{\circ} + 2 < OPQ = 2 < OPQ
56. Given, B = 90^\circ, AD = 17 cm, AB = 20 cm, DS = 3 cm Now, DS = DR and AR
```

= AQ[... Tangents drawn from an external point to the circle are equal]
:- DR = 3 cm





```
AR = AD-DR = 17 - 3 = 14 cm

:- AQ = 14 cm

Now, BQ=AB - AQ=20-14= 6 cm

OQ BQ, OP BP (. Tangent at any point of a circle is perpendicular to the radius

through the point of contact)

:- Quadrilateral BQOP is a square

:- BQ=OQ=r=6cm

Hence, the radius of the circle = 6 cm.

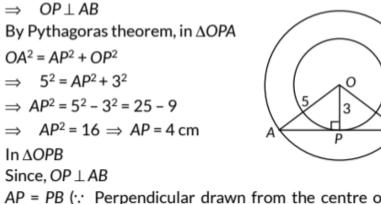
So, \DeltaOAP = OBP [By SSS congruency criterion]

So, <APO = <BPO

Hence, OP bisects <APB
```

58. Let the centre of the two concentric circles is O and AB be the chord of the larger circle which touches the smaller circle at point P as shown in figure.

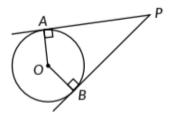
:- AB is a tangent to the smaller circle at point P



AP = PB (:: Perpendicular drawn from the centre of the circle bisects the chord)

- $\therefore \quad AB = 2AP = 2 \times 4 = 8 \text{ cm}$
- :. The length of the chord of the larger circle is 8 cm.

59. Let PA and PB are two tangents on a circle from point P as shown in the figure. It is known that tangent to a circle is perpendicular to the radius through the point of contact.







:- ZOAP ZOBP =  $90^{\circ}$  ...(i) In quadrilateral AOBP,  $<OAP + <APB + <PBO + <BOA = 360^{\circ}$  $= 90^{\circ} + <APB + 90^{\circ} + <BOA = 360^{\circ}$  [Using (i)]  $= <APB + <BOA = 180^{\circ}$  Hence proved

60. Given TP and SP are tangents from an external point P.

:- PT = PS = 4 cm (:- Tangents drawn from an external point to the circle are equal)

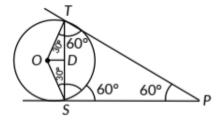
= <PTS=ZPST

(:- Angles opposite to equal sides are equal)

In ATPS, by angle sum property

 $\langle TPS = \langle PTS = \langle PST = 60^{\circ} \rangle$ 

 $\Rightarrow \Delta TPS$  is an equilateral triangle.



$$\therefore TP = PS = TS = 4 \text{ cm}$$
  
$$\angle OSP = 90^{\circ} \text{ and } \angle TSP = 60^{\circ}$$

Now, 
$$\frac{DS}{OS} = \cos 30^\circ \Rightarrow \frac{2}{OS} = \frac{\sqrt{3}}{2} \Rightarrow OS = \frac{4\sqrt{3}}{3} \text{ cm}$$

61. Let  $BL = x \Rightarrow BN = x$ [:: Tangents drawn from an external point to the circle are equal in length] :- CL=CM=8-x [:- BC=8 cm] and AN = AM = 10-x [:: AB = 10 cm] But AC 12 cm [Given] :- AM+MC = 12= 10-x+8-x=12=  $18-2x=126=2x\Rightarrow x=3$ Length of BL = 3 cm

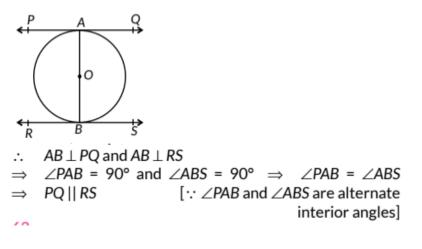


Length of CM = 8-3=5cmLength of AN = 10-3=7cm

62. Given: A circle C(0, r) with diameter AB and let PQ and RS be the tangents drawn to the circle at point A and B. To

prove : PQ || RS

Proof : Since tangent at a point to a circle is perpendicular to the radius through the point of contact.





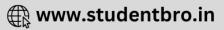


63.

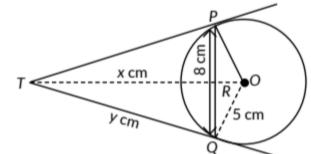
412	1 × 2
and the second second second	STORAGE STREET
And	Contraction of the second
1000	
Sun t	~
1 18	
0	
and a second how	Sectors and the sector
ALL STREET STREET	1.4.5
LOAT = 90 ( Tapant is annualis	teste medius et
20AT = 90 (Tangent is perpendice	Lor La Practula de
the point of contact)	A DAY SOLAR ST
Maine authorize there is an	A.
Heing pythagoras theorem in DO H= 8++ 1	
OF'= AF' + OA' = AF'= 14	4
13"= At" + 5" At = 144	
169= AP++ 25	- In service
169-25= AT-	and the second se
	·
det PC be x and AC be 12-2	CONTRACTOR OF A DATE OF A
AC=BC=12-X (Tangents frem	point c to the circle an equal)
Also OP= 13 cm	
08= 5cm	
Bf = OF - OB	2.6.1940
BP = Rcm	
LOBC = 90 (Tangent is perpendicul	or to the reading at the POS)
=> LCBT = 90 (Linear tair)	latu
and the second second second	
Meing pythagoras thoriam in A CBP	100 million 100
n=b+r	Para
CP = 81 + 8C + 8C=12	-* /01
$\chi^{*} = 8^{1} + (12 - x)^{2}$ $80 = 12$	-25 20 3
x= 64+ 144+x-24x	
241 = 64+ 144 BL = 30	-21 = 10 = 3.34 m +
241 = 208	3
1= 208 +04 5) 21 24 12 6 3	110
27-12 6 6	10

[Topper's Answer, 2022]





64. We have, PQ = 8 cm, OQ = 5 cm :- PR=RQ=4 cm



In  $\triangle ORQ$ , by Pythagoras Theorem, we have  $OQ^2 = OR^2 + RQ^2$  $\Rightarrow$  5<sup>2</sup> = OR<sup>2</sup> + 4<sup>2</sup>  $\Rightarrow$  25 = OR<sup>2</sup> + 16  $\Rightarrow OR^2 = 25 - 16 = 9 = 3^2$  $\Rightarrow$  OR = 3 cm Let TR = x cm and TQ = y cmThen, OT = (x + 3) cm In  $\Delta TRQ$ ,  $TQ^2 = TR^2 + RQ^2$ [By Pythagoras Theorem]  $\Rightarrow y^2 = x^2 + 4^2$  $\Rightarrow v^2 = x^2 + 16$ ...(i) Now,  $OQ \perp TQ$ In  $\triangle OQT$ ,  $OT^2 = OQ^2 + TQ^2$ [By Pythagoras Theorem]  $\Rightarrow$   $(x+3)^2 = 5^2 + y^2$  $\Rightarrow$   $x^2 + 9 + 6x = 25 + y^2$  $\Rightarrow x^2 + 9 + 6x = 25 + x^2 + 16$ [By (i)]  $\Rightarrow 6x=32 \Rightarrow x=\frac{32}{6}=\frac{16}{3}$  $\therefore y^2 = \left(\frac{16}{3}\right)^2 + 16 = \frac{256 + 144}{9} = \frac{400}{9}$  $\Rightarrow y = \frac{20}{3}$ Hence,  $TP = TQ = \frac{20}{3}$  cm : Tangents drawn from an external point to a circle are equal in length]

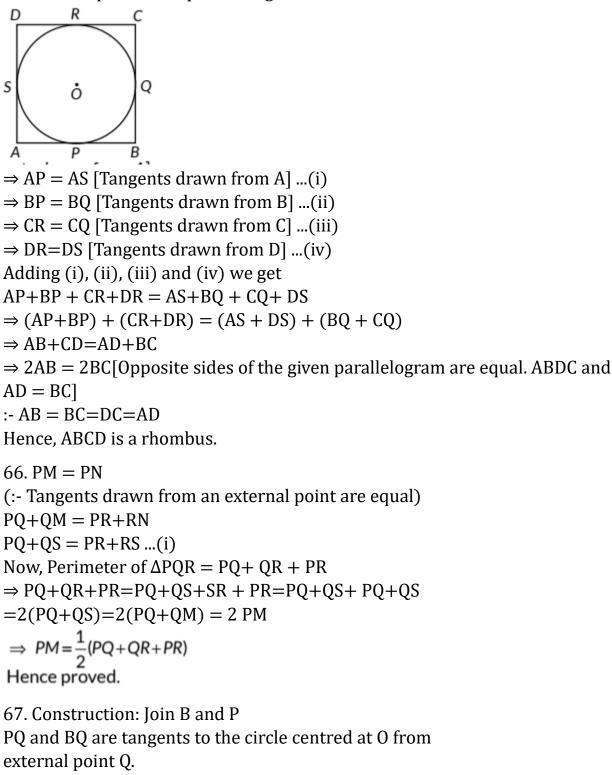
65. Given: A parallelogram ABCD circumscribing a circle with centre O.

To prove : ABCD is a rhombus.





Proof: We know that the tangents drawn to a circle from an external point are equal in length.



 $\Rightarrow$  PQ = BQ ....(i) [Length of tangents drawn from external point to the circle are equal]





In  $\Delta PBQ$ ,  $\langle PBQ = \langle BPQ \dots$ (ii) AB is the diameter of the circle  $\angle APB = 90^{\circ}$ *.*.. [Angle in a semi circle is 90°] Now,  $\angle APB + \angle BPC = 180^{\circ}$  [Linear pair]  $\Rightarrow \angle BPC = 180^\circ - 90^\circ = 90^\circ$ ...(iii) Now In ∆BPC  $\angle BPC + \angle PBC + \angle PCB = 180^{\circ}$  $\Rightarrow \angle PBC + \angle PCB = 180^\circ - 90^\circ = 90^\circ$ ...(iv) Now,  $\angle BPQ + \angle CPQ = 90^{\circ}$  [Using (iii) ...(v)  $\angle PBC + \angle PCB = \angle BPQ + \angle CPQ$  $\Rightarrow \angle PCQ = \angle CPQ$  $[:: \angle BPQ = \angle PBQ, \angle PCB = \angle PCQ, \angle PBQ = \angle PBC$ In  $\triangle PQC$  $\angle PCQ = \angle CPQ$ PQ = QCFrom (i) and (iv), we get BQ = QCHence, PQ bisects BC.

68. Let common tangent at P meets the tangent AB at C. Since, tangents drawn from an

external point to a circle are equal. ∴ AC = CP **'**O1 0 and BC = CP  $\Rightarrow \angle CAP = \angle CPA = x (say) ...(i)$ and  $\angle CBP = \angle CPB = y$  (say) ...(ii) Now,  $\angle ACP + \angle BCP = 180^{\circ}$ [Linear pair] ...(\*) In  $\triangle ACP$ ,  $\angle ACP + \angle CPA + \angle CAP = 180^{\circ}$ ...(iii) and in  $\triangle BCP$ ,  $\angle BCP + \angle CPB + \angle CBP = 180^{\circ}$ ...(iv) Adding (iii) and (iv), we get  $\angle ACP + x + x + \angle BCP + y + y = 360^{\circ}$ [Using (i) & (ii)]  $\Rightarrow \angle ACP + \angle BCP + 2x + 2y = 360^{\circ}$  $\Rightarrow 2(x+y) = 360^{\circ} - 180^{\circ} = 180^{\circ}$ [Using (\*)]  $\Rightarrow x + y = 90^{\circ}$ i.e.,  $\angle CPA + \angle CPB = 90^\circ \implies \angle APB = 90^\circ$ -. - -

Get More Learning Materials Here : 📕

CL



Given : AP and AQ are two tangents from a point A to a circle C(O, r) To Prove : AP = AQ Construction : Join OP, OQ and OA Proof : In order to prove that AP = AQ, we shall first prove that  $\triangle OPA \cong \triangle OQA$ Since a tangent at any point of a circle is perpendicular to the radius through the point of contact.

```
:- OP LAP and OQLAQ
= <OPA = ZOQA = 90° ...(i)
Now, in right triangle OPA and OQA, we have
OP=OQ [Radii of circle]
<OPA = <OQA [Each 90°]
and OA = OA [Common]
So, by RHS-criterion of congruence, we get
\DeltaOPA=\DeltaOQA\Rightarrow AP = AQ [By CPCT]
Hence, lengths of two tangents drawn from an external point are equal.
```

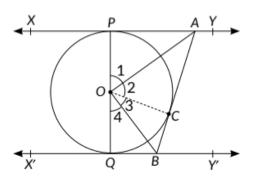
70. Given: Two parallel tangents XY and X'Y' to a circle with centre O and another tangent AB with point of contact C intersecting XY at A and X'Y' at B.

Get More Learning Materials Here :





69.



To prove:  $\angle AOB = 90^{\circ}$ Proof: In  $\triangle APO$  and  $\triangle ACO$ , AP = AC (Tangents drawn from an external point are equal in length) OP = OC(Radii of same circle) OA = OA(Common)  $\Delta APO \cong \Delta ACO$ (SSS congruence criterion) *.*.. ∠1 = ∠2 (By CPCT) ...(i) *.*.. Similarly,  $\triangle OCB \cong \triangle OQB$  $\therefore \ \angle 3 = \angle 4$ (By CPCT) ...(ii) Now,  $\angle 1 + \angle 2 + \angle 3 + \angle 4 = 180^{\circ}$ (Angles on a straight line)  $\Rightarrow 2 \angle 2 + 2 \angle 3 = 180^{\circ}$ (Using (i) and (ii))  $\Rightarrow \ \ \angle 2 + \angle 3 = \frac{180^{\circ}}{2} = 90^{\circ} \ \Rightarrow \ \ \angle AOB = 90^{\circ}$ 

71. We know, tangent to a circle is perpendicular to its radius at the point of contact.

CLICK HERE

🕀 www.studentbro.in

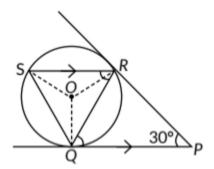
So,  $OP \perp PT$  and  $OQ \perp QT$ In  $\triangle OPT$ ,  $(OP)^2 + (PT)^2 = OT^2 \implies PT^2 = (OT)^2 - (OP)^2$  $\Rightarrow$  (PT)<sup>2</sup> = 169 - 25 = 144  $\Rightarrow$  PT = 12 cm  $\Rightarrow$  PT = QT = 12 cm (:: Tangents drawn from an external point are equal) Let PA = x cm  $\Rightarrow$  AT = (12 - x)cm Hence, in right angled  $\triangle AET$ ( $:: OE \perp AB$ )  $(AE)^2 + (ET)^2 = (AT)^2$  $\Rightarrow$   $(x)^{2} + (8)^{2} = (12 - x)^{2}$  (:: PA = AE and ET = OT - OE)  $\Rightarrow$   $x^2 + 64 = 144 + x^2 - 24x$  $\Rightarrow x = \frac{80}{24} = 3.33$ In  $\triangle AET$  and  $\triangle BET$  $\angle ETA = \angle ETB$ ET = ET(Common)  $\angle AET = \angle BET$ (90° each, as  $OE \perp AB$ )  $\Rightarrow \Delta AET \cong \Delta BET$ (By ASA congruence)  $\Rightarrow$  AE = EB (By CPCT)

Now, 
$$AB = AE + EB$$
  
=  $AB = AE + AE$   
=  $AB = 2AE = 2 \times 3.33 = 6.66$  cm

72.

We have, 
$$AB = 16 \text{ cm}$$
  
 $\therefore AL = BL = 8 \text{ cm}$   
 $\ln \Delta OLB$ , we have  
 $OB^2 = OL^2 + LB^2$   
 $\Rightarrow 10^2 = OL^2 + 8^2 \Rightarrow OL^2 = 100 - 64 = 36$   
 $\Rightarrow OL = 6 \text{ cm}$   
Let  $PL = x \text{ cm}$  and  $PB = y \text{ cm}$   
Then,  $OP = (x + 6) \text{ cm}$   
 $\ln \Delta PLB$ ,  $PB^2 = PL^2 + BL^2 \Rightarrow y^2 = x^2 + 64$   
Now,  $OB \perp PB$ .  
 $\ln \Delta OBP$ ,  $OP^2 = OB^2 + PB^2$   
 $\Rightarrow (x + 6)^2 = 100 + y^2$   
 $\Rightarrow x^2 + 36 + 12x = 100 + x^2 + 64$  [ $\because y^2 = x^2 + 64$ ]  
 $\Rightarrow 12x = 128 \Rightarrow x = \frac{32}{3}$   
 $\therefore y^2 = \left(\frac{32}{3}\right)^2 + 64 = \frac{1600}{9} \Rightarrow y = \frac{40}{3}$   
Hence,  $PA = PB = \frac{40}{3}$  cm

73. We know that, tangents drawn from an external point to a circle are equal in length.



Now, join OR, OS and OQ We know that, angle subtended by an arc at the centre is double the angle

CLICK HERE

>>>



subtended by same arc at any point on the remaining part of the circle. So,  $\langle SOQ=2 \langle SRQ \Rightarrow \langle SOQ = 2 \times 75^{\circ} = 150^{\circ}$ Now, in  $\Delta OSQ$ , OS = OQ  $\Rightarrow \langle OQS = \langle OSQ$ Now, by angle sum property,  $2/OQS = 180^{\circ} - 150^{\circ} \Rightarrow ZOQS = 15^{\circ}$ We know that, tangent is perpendicular to radius at the point of contact. So,  $\langle OQP = 90^{\circ}$   $\Rightarrow \langle OQR + \langle PQR = 90^{\circ}$   $\Rightarrow \langle OQR = 90^{\circ} - 75^{\circ} = 15^{\circ}$ Now,  $\langle RQS = \langle OQR + \langle OQS$  $\Rightarrow \langle RQS = 15^{\circ} + 15^{\circ} = 30^{\circ}$ 

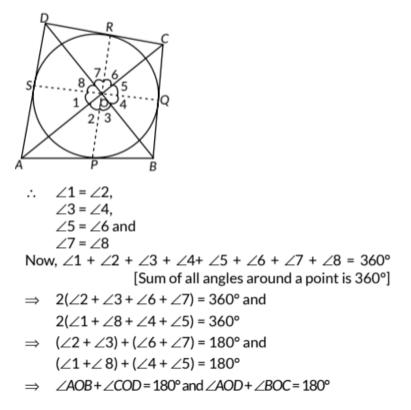
74. Given: ABCD is a quadrilateral circumscribing a circle whose sides AB, BC, CD and DA touches the circle at P, Q, R and S respectively.

To prove :  $ZAOB + COD = 180^{\circ}$ 

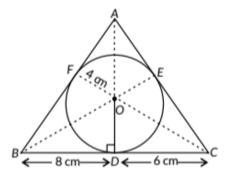
and <BOC+<AOD = 180°

Construction Join OP, OQ, OR and OS.

Proof : Since we know that tangents drawn from an external point to a circle subtend equal angles at the centre.



75. Given, AABC circumscribing a circle of radius 4 cm with centre O. Join OA. Draw BE and CF such that these passes through the centre O. Now, radius OD = OE = OF = 4 cm



Since, tangents drawn from an external point are equal Also BD = BF = 8 cm, DC = EC = 6 cmAF = AE = x cm (say) Semi-perimeter of  $\triangle ABC$ ,

$$s = \frac{(x+8)+(14)+(x+6)}{2} = (x+14) \text{ cm}$$
Area of  $\triangle ABC$ 

$$= \sqrt{(x+14)(x+14-x-8)(x+14-14)(x+14-x-6)}$$

$$= \sqrt{(x+14)(6)(x) \times 8} = \sqrt{48x(x+14)} \text{ cm}^2 \qquad \dots \text{(i)}$$
Also,
Area of  $\triangle ABC = \triangle rea \text{ of } \triangle OBC + \triangle rea \text{ of$ 

Area of  $\triangle ABC$  = Area of  $\triangle OAB$  + Area of  $\triangle OBC$  + Area of  $\triangle OAC$ 

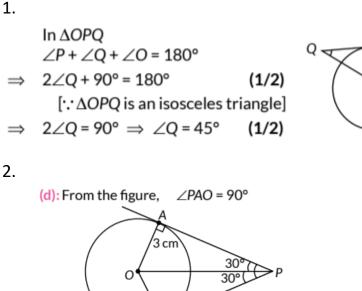
$$=\frac{1}{2} \times (x+8) \times (4) + \frac{1}{2} \times (14) \times (4) + \frac{1}{2} \times (x+6) \times (4)$$
  
= (4x + 56) cm<sup>2</sup> ...(ii)  
From (i) and (ii), we have

 $\sqrt{48x(x+14)} = 4x+56$   $\Rightarrow 48x(x+14) = (4x+56)^2 \qquad (Squaring on both sides)$   $\Rightarrow 48x(x+14) = 16(x+14)^2$   $\Rightarrow 3x(x+14) = (x+14)^2 \Rightarrow 3x = x+14$   $\Rightarrow 2x = 14 \Rightarrow x = 7 \quad \therefore \quad AB = x+8 = 7+8 = 15 \text{ cm}$ and AC = x+6 = 7+6 = 13 cm





## **CBSE Sample Questions**

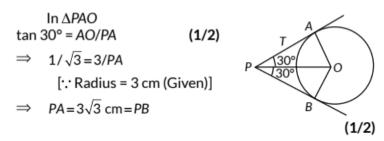


 $\int \frac{30^{\circ}}{30^{\circ}} P$   $\ln \Delta PAO, \tan 30^{\circ} = \frac{AO}{AP}$   $\Rightarrow \frac{1}{\sqrt{3}} = \frac{3}{AP} \Rightarrow AP = 3\sqrt{3} \text{ cm}$ (1/2)

3. Here PQ = PT

[:- Length of tangents drawn from an external point to the circle are equal] =PL+LQ=PM+MT = PL+LN=PM + MN ...(i) Now, perimeter (ΔPLM) PL+LM+PM (1/2) =PL+LN+MN + PM [:- LM = LN + NM] = 2(PL+LN) [Using (i)] =2(PL+LQ) = 2 × PQ =2×28 = 56 cm [:- PQ = 28 cm (Given)] (1/2)

4.





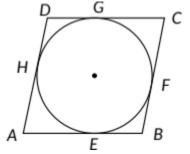


5. We have,  $ZPAO = /PBO = 90^{\circ}$  (1) (angle between radius and tangent) Since, APBO is quadrilateral and  $ZA + P + ZB + 20 = 360^{\circ}$  $= 90^{\circ} + 75^{\circ} + 90^{\circ} + 20 = 360^{\circ} = 20 = 105^{\circ}$  (1/2)  $= <AQB = 1/2 \times 105^{\circ} = 52.5^{\circ}$  (Angle at the remaining part of the circle is half the angle subtended by the arc at the centre) (1/2)

6.

Let  $\angle APO = \theta$  $\Rightarrow$  sin $\theta = \frac{OA}{OP} = \frac{1}{2} = \sin 30^\circ \Rightarrow \theta = 30^\circ$ (1/2) $= <\Delta PB20 \ 60^{\circ} (1/2)$ Also,  $ZPAB = \langle PBA = 60^{\circ} (:: PA = PB) (1/2)$  $\Rightarrow$  AAPB is an equilateral triangle. (1/2) 7. Clearly, ZAZOPA =  $ZOSA = 90^{\circ} (1/2)$  $\langle \text{SOP} = 90^{\circ}$ Also, AP = AS[Length of tangents from the external point A] So, OSAP is a square => AP = AS = 10 cm [OS 10 cm (Given)] (1/2)Again, CRCQ = 27 cm [Length of tangents from the external point C] => BQ=BC-CQ=38-27=11cm => BP = BQ = 11 cm (1/2)x = AB = AP + BP = 10 + 11 = 21 cm (1/2)

8. Let ABCD be the rhombus circumscribing the circle with centre O, such that AB, BC, CD and DA touch the circle at points E, F, G and H respectively. We know that the tangents drawn to a circle from an exterior point are equal in length.





$$\therefore AE = AH \qquad ...(i)$$

$$BE = BF \qquad ...(ii)$$

$$CG = CF \qquad ...(iii)$$

$$DG = DH \qquad ...(iv)$$

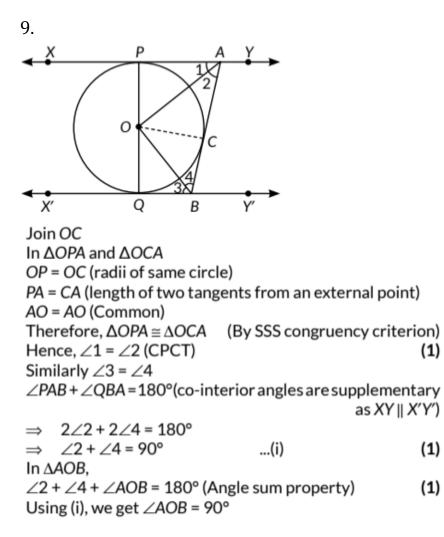
$$Adding (i), (ii), (iii) and (iv) we get$$

$$AE + BE + CG + DG = AH + BF + CF + DH$$

$$\therefore AB + CD = AD + BC \qquad ...(v)$$
Since  $AB = DC$  and  $AD = BC$ 
Putting in (v) we get,  $2AB = 2AD$  (1)
or  $AB = AD$ 

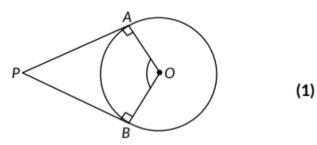
$$\therefore AB = BC = DC = AD$$
Since a parallelogram with equal adjacent sides is a

rhombus, so ABCD is a rhombus.



(1)

10. Let PA and PB be the two tangents drawn to a circle with centre O.



 $\Rightarrow \angle OAP = \angle OBP = 90^{\circ} \text{ (Tangents to a circle)}$ To prove:  $\angle APB + \angle AOB = 180^{\circ}$ Now,  $\angle OAP + \angle OBP + \angle APB + \angle AOB = 360^{\circ}$  $\Rightarrow 90^{\circ} + 90^{\circ} + \angle APB + \angle AOB = 360^{\circ}$  $\Rightarrow \angle APB + \angle AOB = 180^{\circ}$ Hence proved. (1 $\frac{1}{2}$ )

11.

Let  $\angle PTQ = \theta$ 

Here,  $\Delta TPQ$  is an isosceles triangle. (:: TP = TQ)

$$\Rightarrow \angle TPQ = \angle TQP = \frac{1}{2}(180^\circ - \theta) = 90^\circ - \frac{\theta}{2} \qquad (1\frac{1}{2})$$

Also,  $\angle OPT = 90^{\circ}$  (:: Tangent to a circle is perpendicular to the radius through the point of contact)

$$\Rightarrow \angle OPQ = \angle OPT - \angle TPQ = 90^{\circ} - \left(90^{\circ} - \frac{\theta}{2}\right) = \frac{\theta}{2} \qquad (1\frac{1}{2})$$
  
$$\Rightarrow \angle OPQ = \frac{1}{2} \angle PTQ$$
  
$$\Rightarrow \angle PTQ = 2 \angle OPQ \qquad (1)$$
  
Hence proved.

